

### **RB-DOORS CATALOG 2017**



www.rb-doors.com



### **RB-DOORS® CATALOG**

ABOUT RB-DOORS<sup>®</sup> - pages 4-5 WINDOWS & DECORATIVE DESIGNS - pages 6-19 EMBOSSED AND ALUMINUM STRIPE DESIGNS - pages 20-24 **DECORATIVE ELEMENTS AND PROFILES** - pages 25-27 MIX&MATCH DECORATIVE PANELS - pages 28-35 LASER CUT AND GLASS DESIGNS - pages 36-37 **BASIC DESIGNS** - page 38 THE GLADIATOR® SYSTEM - page 39 LOCKING PRODUCTS - page 40 **DECORATIVE HANDLES** - page 41 WOOD INTERIOR DOORS - pages 42-47 STEEL INTERIOR DOOR - SUNDOOR - pages 48-49 **COMMERCIAL DOOR SERIES (FORMICA)** - page 50



www.rb-doors.com

© Copyright, 2017 Rav-Bariach (08) Industries Ltd. All rights reserved RB reserves the right to make changes and improvements to any product described in this catalogue without prior notice.



# **RB-DOORS**<sup>®</sup>

### DESIGNED SECURITY DOORS

RB-DOORS® (Rav-Bariach (08) Industries Itd) was founded in 1973 and with the development of the unique multi-bolt locking system, the strength and durability of the steel entry door and the ever-evolving designs, the world of security a doors was transformed.



Since inception, RB-DOORS<sup>®</sup> set forth to lead the door industry, establishing new standards for security, quality, visionary thinking and cutting edge technology.

The constant pursuit of innovation has led to the registration of patents and trademarks, both in Israel and internationally and an impressive record supplying over 4 million doors in Israel and abroad. Our commitment to innovation is also applied to technology, state of the art production lines, development of advanced lock mechanisms, creative and meticulous designs of the steel doors and more.

RB-DOORS<sup>®</sup> has specialized in the development and manufacturing of superior High Security products for the protection of property and life, making RB-DOORS® an international leader in the manufacturing and marketing of steel security doors for every need, worldwide.






RB-DOORS<sup>®</sup> Research and Development department is one of the company's most important departments, serving as a source of inspiration and a role model. Over the years since the establishment of RB-DOORS® R&D department, a large number of new products have been developed in different divisions including security entry doors, interior doors, high security doors, forced entry doors and advanced locking solutions. The developments set new standards and serve as leading models for other companies in the industry worldwide.

RB-DOORS<sup>®</sup> develops and manufactures highest quality security solution products which comply to the strict demands of Israeli Security Standards and international standards.



# WINDOWS & DECORATIVE DESIGNS

Steel core doors with a top quality painted finish, available in a broad range of colors and different styles of decorative window and grille combinations.





Neve Tzedek Steel door with triplex window in a choice of RB color shades.

Andromeda Steel door with triplex window in a choice of RB color shades.

www.rb-doors.com 6





## WINDOWS & DECORATIVE DESIGNS




Canterbury Steel door with triplex window in a choice of RB color shades.



Mamila Steel door with triplex window in a choice of RB color shades.

6

Florentine Steel door with triplex window in a choice of RB color shades.




#### WINDOWS & DECORATIVE DESIGNS



#### Firenze

Steel door with decorative insulated double-glazed window and internal grille in a choice of RB color shades.





Chianti

Steel door with decorative insulated double-glazed window and internal grille in a choice of RB color shades.



#### Bubbles

Steel door with triplex window in a choice of RB color shades.



#### IDS6700

Steel door with decorative insulated double-glazed window and internal grille in a choice of RB color shades.

#### WINDOWS & DECORATIVE DESIGNS



#### IDS 7700

Steel door with Greek style aluminum casting, decorative insulated double-glazed window and internal grille in a choice of RB color shades.



Karina

Steel door with decorative insulated double-glazed window and internal grille in a choice of RB color shades.



IDS 9000

Steel door with Greek style aluminum casting, decorative insulated double-glazed window and internal grille in a choice of RB color shades.



#### Christina

Steel door with triplex window in a choice of RB color shades.

## WINDOWS & DECORATIVE DESIGNS



Melodic Steel door with triplex window in a choice of RB color shades.





Limassol

Steel door with decorative insulated double-glazed window and internal grille in a choice of RB color shades.

Steel door with decorative insulated double-glazed window and internal grille in a choice of RB color shades.



#### Gaya



#### Bologna

Steel door with decorative insulated double-glazed window and internal grille in a choice of RB color shades.

#### WINDOWS & DECORATIVE DESIGNS





#### Granada

Steel door with triplex window in a choice of RB color shades.



Japanika Steel door with triplex window in a choice of RB color shades.



Venus

Steel door with decorative insulated double-glazed window and internal grille in a choice of RB color shades.



## WINDOWS & DECORATIVE DESIGNS

#### Arena

Steel door with decorative insulated double-glazed window and internal grille in a choice of RB color shades.







Steel door with triplex window in a choice of RB color shades.





#### Retro

Steel door with triplex window in a choice of RB color shades.



# EMBOSSED AND ALUMINUM STRIPE DESIGNS

Steel core doors with a top quality painted finish, available in a broad range of colors and a variety of aluminum striping and embossing in different geometric shapes.





Triple

Electrostatic powder coating providing outstanding durability with aluminum strip in a choice of RB color shades.

shades.

Duet



Electrostatic powder coating providing outstanding durability with aluminum strip in a choice of RB color



#### Provence

Electrostatic powder coating providing outstanding durability with aluminum strip in a choice of RB color shades.

#### EMBOSSED AND ALUMINUM STRIPE DESIGNS

#### Squares

Electrostatic powder coating providing outstanding durability, with embossed designs in a choice of RB color shades.




Electrostatic powder coating

providing outstanding durability, with embossed designs on the outer side in a choice of RB color shades.



Electrostatic powder coating providing outstanding durability, with embossed designs on the outer side in a choice of RB color shades.





#### Cleopatra

Electrostatic powder coating providing outstanding durability with aluminum strip in a choice of RB color shades.

#### EMBOSSED AND ALUMINUM STRIPE DESIGNS



### Ofek

Electrostatic powder coating providing outstanding durability, combined with embossed coated strips in a choice of RB color shades.



#### Quattro

Electrostatic powder coating providing outstanding durability, with embossed designs on the outer side in a choice of RB color shades.



### DECORATIVE ELEMENTS AND PROFILES

A series of steel core doors with a top quality painted finish, available in a broad range of colors and a variety of decorative profiles and elements on the outer side of the door, and on the inner side of the door in some select models.





#### Venice

Electrostatic powder coating providing outstanding durability, with aluminum panels design in a choice of RB color , shades.

#### **DECORATIVE ELEMENTS** AND PROFILES



#### Oxford

Electrostatic powder coating providing outstanding durability with profile running down the length of the door on both the inner and outer sides.



#### Renaissance

Electrostatic powder coating providing outstanding durability with 2 decorative profiles on both the inner and outer sides.



#### Topeka

Electrostatic powder coating providing outstanding durability with 3 decorative profiles on both the inner and outer sides.



#### IDS8700

Electrostatic powder coating providing outstanding durability with Greek style aluminum casting in a choice of RB color shades.



### MIX&MATCH **DECORATIVE PANEL**

The concept and design for the Modular Door Series is an exciting, novel concept launched by RB-DOORS<sup>®</sup>. The "Design-It-Yourself" System offers the consumer freedom of design and the potential for self-expression while maintaining the security and protection **RB-DOORS®** and products are known for.

The series boasts a wide selection of innovative finishes new to the door industry and exclusive to RB-DOORS<sup>®</sup>: Faux fabric finish, shiny finish for a modern look, faux wood finish and more, as well as veneer and wood decorative panels. The interior side of the door is supplied with a painted finish.





Lam gray

Security door with decorative aluminum panels in various shades. Security door with decorative aluminum panels in various shades.




#### Montebella



M&M Laccatto black

Security door with decorative aluminum panels in various shades. The interior side of the door is supplied with a painted finish\*.

## MIX&MATCH DECORATIVE PANEL





Martinique

Security door with African Walnut decorative wood panel designs



Roxana

Security door with African Walnut decorative wood panel designs.

Security door with African Walnut decorative wood with aluminum bars.





Amelia



Alexandra

Security door with African Walnut decorative wood panel designs.

#### MIX&MATCH **DECORATIVE PANEL**





#### Model A

5 equal sections, peripheral aluminum profile and horizontal aluminum striping in either black or nickel. (6 sections for taller doors). The interior side of the door is supplied with a painted finish\*.



5 equal sections including a middle section in a natural aluminum finish with lock, peripheral aluminum profile and horizontal aluminum striping in either black or nickel. (6 sections for taller doors). The interior side of the door is supplied with a painted finish\*.



#### Model C

3 equal sections, peripheral aluminum profile and horizontal aluminum striping in either black or nickel. The interior side of the door is supplied with a painted finish\*.



#### Model D

Flat surfaced door with selected finish. The interior side of the door is supplied with a painted finish. The interior side of the door is supplied with a painted finish\*.




### Model E

3 sections, peripheral aluminum profile and horizontal aluminum striping in either black or nickel. The interior side of the door is supplied with a painted finish\*.



#### Model E

3 sections, peripheral aluminum profile and horizontal aluminum striping in either black or nickel. The interior side of the door is supplied with a painted finish\*.



### MIX&MATCH Decorative Panel



#### Wood Decorative Panels






Veneer Coating



\* The colors are for illustration purposes only • The final color may vary.

34 www.rb-doors.com


lver	White	Cream	0509
	8700	Light concrete - like color	Dark concrete - like color
logany	9009		
àrey	9006		





# LASER CUT AND GLASS DESIGNS

Entrance doors with a painted finish, with decorative laser cut steel and grille combinations





Kyoto Laser cut designs, with glass or colored steel combinations in a choice of RB color shades.



Steel door with decorative insulated

double-glazed window and internal grille in a choice of RB color shades.

shades.

36 www.rb-doors.com



Laser cut designs, with colored steel combinations in a choice of RB color



#### Nara Light

Steel door with decorative insulated double-glazed window and internal grille in a choice of RB color shades.



### BASIC DESIGNS



#### Basic

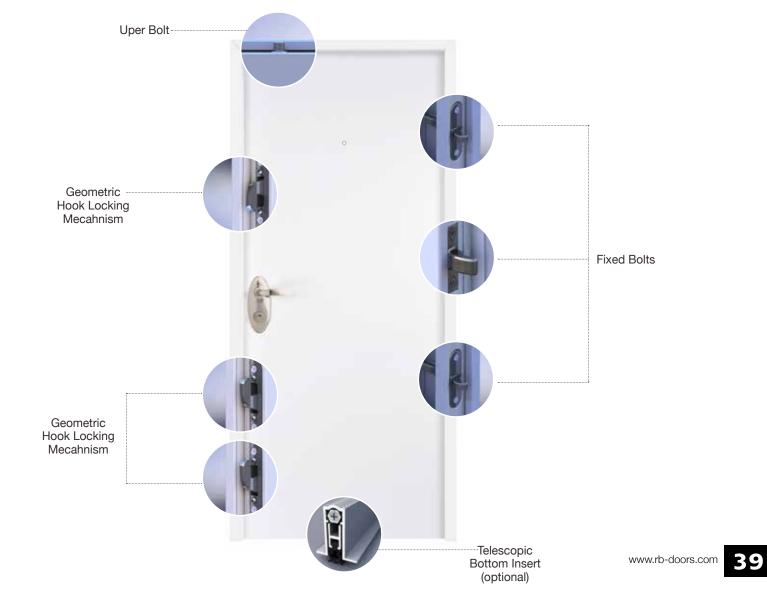
Security door with electrostatic powder coating providing outstanding durability, in a choice of RB color shades.



BASIC (740/744/540) Security door with PVC finish.

## THE GLADIATOR® SYSTEM Optional

To ensure the security of their customers, RB-DOORS<sup>®</sup> provide the most advanced locking systems. The Gladiator<sup>™</sup> is RB-DOORS' proprietary locking mechanism. It is one of the most advanced locking systems available for residential security doors, directing 3hook-like bolts into the jamb, making it extremely difficult to tamper with the door. This hook is a unique addition to the rest of the (already existing) six or more existing locking bolts in the door.



### LOCKING PRODUCTS

### **DECORATIVE HANDLES**



#### RB-DOORS<sup>®</sup> Alarm System

The alarm system installed in RB-DOORS® entrance doors during the manufacturing process is designed to be easy to use and provides the user with effortless control of maximum security for the home/office.



Safe Locks

Security lever lock for wood and steel doors. Recommended installation as additional lock for enhancing door's security level.



#### Bio Lock

With its high sensitive sensor and secure wireless structure, this device will provide to use your fingertips as the key of the door. Up to 100 different users, high Secure RF communication Compatible to LOCXIS patented cylinder. Material: Zamak, P/C.



#### LOCXIS

The locking system from RB-LOCKS, offers you the world's most innovative and advanced high security features, meeting stringent quality standards across the board.



The Key Technology: The LOCXIS patented system includes telescopic floating pins that are used as a combination unit for added security and peace of mind. The key is two-sided, with patented protection.









SAPPHIRE Fixed Handle

SAPPHIRE Moveable Handle







## WOOD INTERIOR DOORS RB-DOORS

**RB-DOORS'** wood interior doors are among the most advanced and technological interior doors available on the market. The doors are manufactured in the RB-DOORS<sup>®</sup> factory, a factory with over 40 years of experience in the field. Keeping with the company's highest standards for quality and excellence, the doors are manufactured in a variety of colors and finishes. The broad range of door series, coatings, manufacturing techniques and styles available will satisfy the various needs and desires of different target audiences while upgrading any room in home or office.

#### **Wood Interior Doors Series**

#### **TOP** Series - Water Resistant

RB-DOORS' TOP Series is among the most advanced and technological interior doors available on the market. The prestigious TOP series interior doors boast a high resistance to water related damage keeping this top quality collection stylish and elegant.

All doors in this series are made with a tubular chipboard filling and rubber seal for acoustic insulation, magnetic lock for silent magnetic lock and wide telescopic and adjustable architraves.

#### Finishes



#### **MIXCOLOR Series**

RB-DOORS<sup>®</sup> proudly presents a fascinating range of doors in a meticulous color finish; contemporary and sophisticated giving the answer to the search for elegant simplicity.

#### Finishes



#### PALAZZO Series

The popular interior door series with Laminato coating, in a variety of colors and textures. This collection caters to contemporary taste with its wide range of colors and textures marked at the right price.

#### **Finishes**



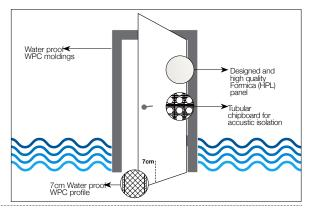
### **MILLENNIUM Series**

The Millennium interior doors series, a product of RB-Doors, in different wood color shades, suitable for any room and for any purpose.

#### Finishes



\* The colors are for illustration purposes only. The final color may vary.



www.rb-doors.com

#### **Technical Information:**

	TOP Water Resistant Series	MIXCOLOR	PALAZZO	MILLENIUM	
Coating	High quality water resistant formica (HPL) finish	Oven-baked paint	High quality CPL finish	Paper foil coating	
Door leaf filling	Tubular chipboard Honey comb or tubular chipboard		Honey comb		
Lock	Silent magnetic locking			Locking latch 101	
Door Frame	Laminato covered door frame			Coated door frame	
Architraves	Water resistant WPC architraves 9 cm external architraves & 5.5 cm layered internal architraves			Layered style, 5.5 cm wide plastic architraves	
Sound Insulation	Surrounding seal for noise reduction				
Door Hardware and Accessories	Pipe hinges				
Dimensions	2.05 M (Including door frame) also available in 215 cm height, Opening Width: 70/80/90 (Customized production can be requested for widths of 60/100 cm) *Door frame widths of over 14 cm can be requested (Customized production)				
Upgrades	Windows, glazing, fluting and decorative aluminum colored striping	Windows, glazing, fluting and decorative aluminum colored striping	Windows, glazing and decorative aluminum colored striping	Windows, glazing and decorative aluminum colored striping	

#### Selection of Handles:











Monaco

Bologna





TOPMixColor with decorative glazing

TOPMixColor – 2Panel



**TOP**Formica Barcelona model with Aluminum strips



PALAZZO Wenge

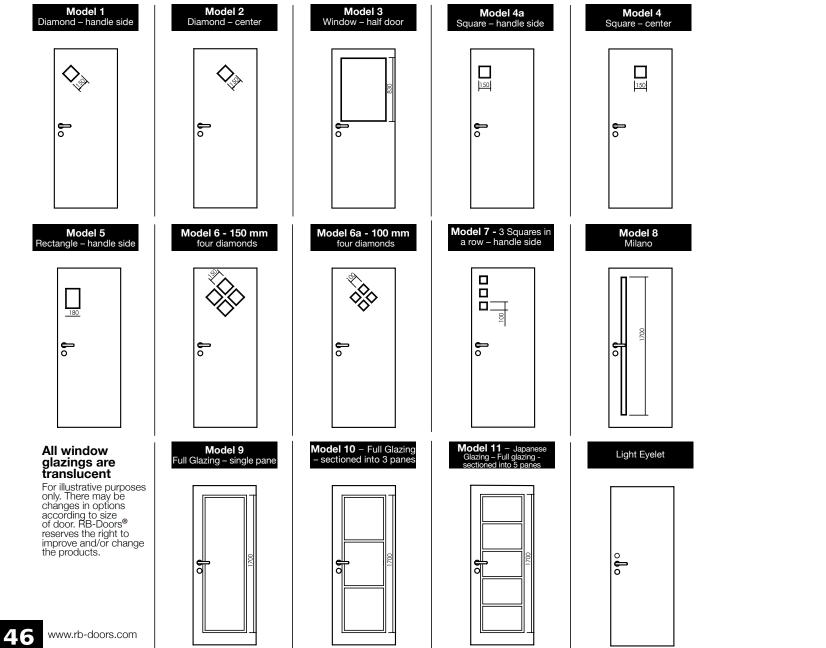


PALAZZO Walnut - with Japanese glazing

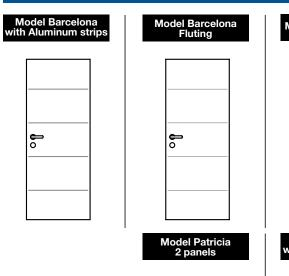


PALAZZO Walnut

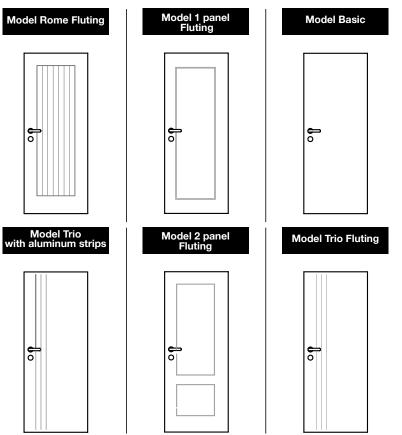
### **Glazing Options for Wood Interior Doors**



#### **Design Specs for Wood Interior Doors**











### **STEEL INTERIOR DOOR - SUNDOOR**

The Sundoor collection is designed for use as an interior door for offices, public buildings, or wherever the use of a highly durable interior door is necessary. The doors are manufactured under the strict control of the Standards Institution of Israel.

#### **General information**

0.6mm Coated steel door with peripheral fingerjoint wood framing, polyurethane injected filling and aluminum bottom edge to protect the door. 2 Heavy duty hinges 101 type lock Sundoor hardware - nickel finish Door stopper

#### Dimentions

Doorheight(H): 2007/2055/2070 mm Door width (W): 700/ 710/ 720/ 740/ 760/ 780/800/ 810/ 820/ 840/ 861/ 880/900/ 920/ 940/ 960/ 980 mm Opening direction - right/left opens outward and inward

#### Finish

Variety of PVC shades or pre-painted finish







Sundoor Handle

\* The colors are for illustration purposes only. The final color may vary.

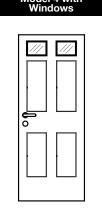


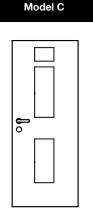


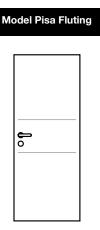
Model Tuscany

#### **Design Specs for Steel Interior Doors**

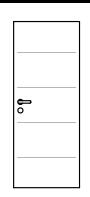
Model Tuscany with Aluminum Strips Model A 6 I٥ Model 4 with



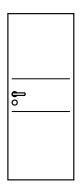




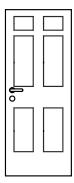
#### Model Torino Fluting



### Model Verona with Aluminum Strips



#### Model B





## COMMERCIAL DOOR SERIES (FORMICA)

Wooden doors with external or internal edging, suitable for institutions such as hospitals, schools, offices, public buildings, etc. The doors are extremely durable and are available in all shades of Formica.

#### General information

Non rebated door leaf with tubular chipboard filling and Formica coating on both sides of the leaf and internal or external rustic beech wood frame. 50.1 mm or WPC metal door frame.

#### Door hardware and accessories

3 heavy-duty butt hinges 101 lock for RB cylinder

#### Available options

stainless steel grip handle for the disabled • door closer • "vacant/ engaged" indicator lock • choice of light windows from RB's window selection.

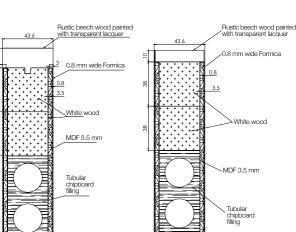
#### Formica shades

A broad selection of choices from existing Formica shades catalogue.

#### Selection of handles:



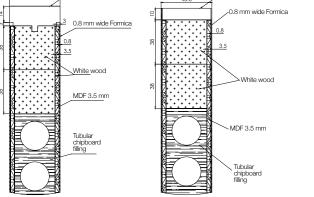






6-

.



#### www.rb-doors.com

© Copyright, 2017 Rav-Bariach (08) Industries Ltd. All rights reserved RB reserves the right to make changes and improvements to any product described in this catalogue without prior notice.





### www.rb-doors.com

